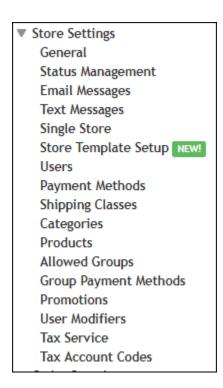
Email notifications for inventory tracking

Each item for sale can be configured to send a low inventory notification email message when the product inventory hits a threshold value for that item.

Another low inventory message will be sent when the inventory reaches zero.

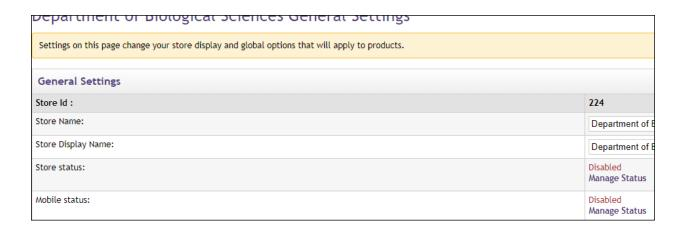
Low inventory notifications are sent to the e-mail addresses entered in the Low Inventory Product Notification field on the **Store General Settings** page.

- **1** From the left navigation menu, navigate to Marketplace Home Click on
- >[Your merchant name]
- > Stores
- > [your store name]
- > Store Settings



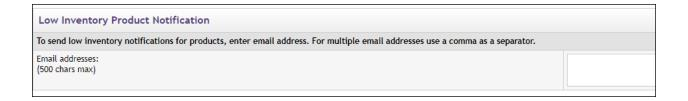
2 Select > General

When the General Settings page comes up, similar to the following:

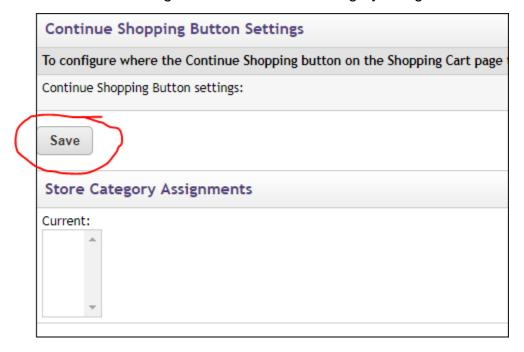


Then scroll down and find the Low Inventory Product Notification section.

Add or change emails addresses as needed.



Make sure you SAVE these changes. You will have to scroll down until you find the button. It should be right before the "Store Category Assignments" section.



WARNING – This email notification will only be sent if you have the PRODUCT set to Track the Inventory. Check your Product Settings!

Product Settings
Price is in USD (\$)
Stock Number (30 chars max):
Price:
On Sale:
Limit Order Quantity:
Track Inventory:
Out of Stock Message (This message will appear i (500 chars max) (HTML Allowed)